COMMUNITY HOUSING MARKET REPORT



SIMCOE - Severn Q3 2024 Rural Severn Washago Coldwater West Shore Ardtrea Marchmont Bass Lake

SUMMARY OF EXISTING HOME TRANSACTIONS

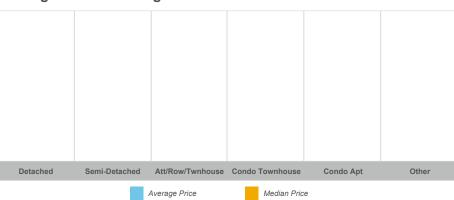
All Home Types 2024 Q3

Severn

| Community | Sales | Dollar Volume | Average Price | Median Price | New Listings | Active Listings | Avg. SP/LP | Avg. DOM |
|--------------|-------|---------------|---------------|--------------|--------------|-----------------|------------|----------|
| Ardtrea | 0 | • | | | 1 | 1 | | |
| Bass Lake | 1 | | | | 3 | 2 | | |
| Coldwater | 3 | \$2,895,000 | \$965,000 | \$940,000 | 17 | 16 | 97% | 58 |
| Fesserton | 2 | | | | 2 | 2 | | |
| Marchmont | 2 | | | | 4 | 2 | | |
| Port Severn | 1 | | | | 4 | 4 | | |
| Rural Severn | 20 | \$22,547,000 | \$1,127,350 | \$1,195,000 | 62 | 42 | 95% | 58 |
| Washago | 3 | \$2,967,500 | \$989,167 | \$957,500 | 10 | 8 | 98% | 40 |
| West Shore | 14 | \$10,675,425 | \$762,530 | \$665,000 | 28 | 21 | 95% | 39 |

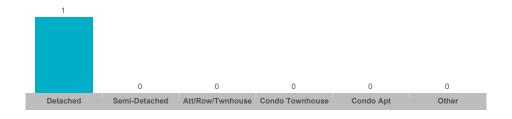
Number of Transactions 0 0 0 0 0 0 0 Detached Semi-Detached Att/Row/Twnhouse Condo Townhouse Condo Apt Other

Average/Median Selling Price



Number of New Listings



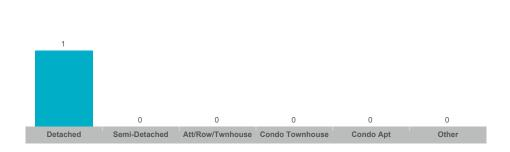


Detached Semi-Detached Att/Row/Twnhouse Condo Townhouse Condo Apt Other

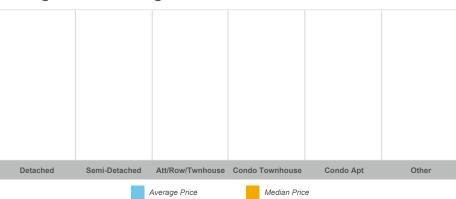
Average Days on Market

Average Sales Price to List Price Ratio

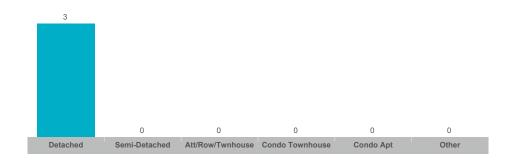
Detached Semi-Detached Att/Row/Twnhouse Condo Townhouse Condo Apt Other Detached Semi-Detached Att/Row/Twnhouse Condo Townhouse Condo Apt Other



Average/Median Selling Price



Number of New Listings



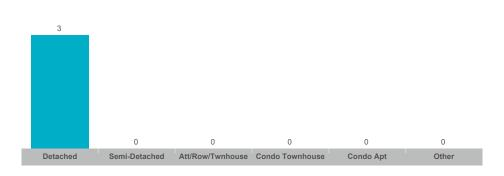
Sales-to-New Listings Ratio



Average Days on Market

Average Sales Price to List Price Ratio

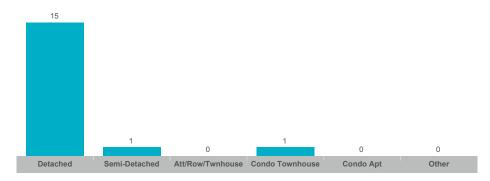
| Detached | Semi-Detached | Att/Row/Twnhouse | Condo Townhouse | Condo Apt | Other | Detached | Semi-Detached | Att/Row/Twnhouse | Condo Townhouse | Condo Apt | Other |
|----------|---------------|------------------|-----------------|-----------|-------|----------|---------------|------------------|-----------------|-----------|-------|
| | | | | | | | | | | | |



Average/Median Selling Price



Number of New Listings



Sales-to-New Listings Ratio

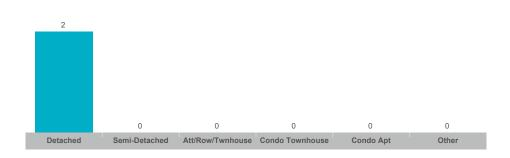


Average Days on Market



Average Sales Price to List Price Ratio

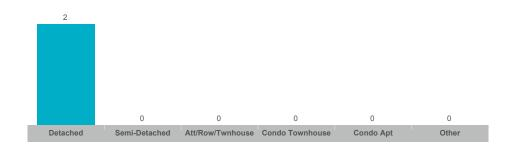




Average/Median Selling Price



Number of New Listings



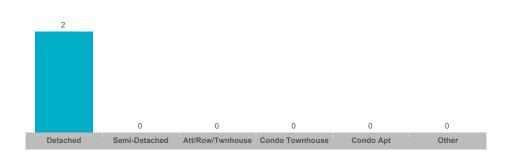
Sales-to-New Listings Ratio



Average Days on Market

Average Sales Price to List Price Ratio

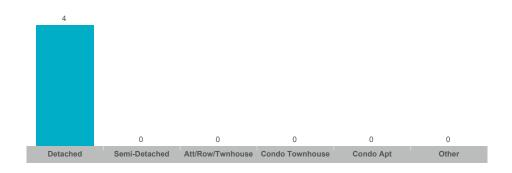
| Detached Semi- | i-Detached Att/Row/Twnhouse | Condo Townhouse | Condo Apt | Other | Detached | Semi-Detached | Att/Row/Twnhouse | Condo Townhouse | Condo Apt | Other |
|----------------|-----------------------------|-----------------|-----------|-------|----------|---------------|------------------|-----------------|-----------|-------|



Average/Median Selling Price



Number of New Listings



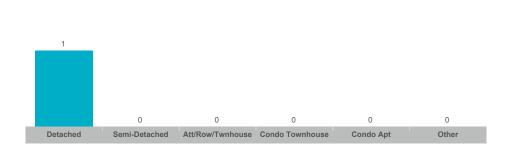
Sales-to-New Listings Ratio



Average Days on Market

Average Sales Price to List Price Ratio

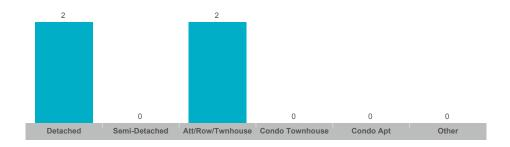
| Detached Semi-Detached Att/Row/Twnhouse Condo Townhouse Condo Apt Other Detached Semi-Detached Att/Row/Twnhouse Condo Townhouse Condo Apt Other | | | | | | | | | | | | |
|---|----------|---------------|------------------|-----------------|-----------|-------|----------|---------------|------------------|-----------------|-----------|-------|
| | Detached | Semi-Detached | Att/Row/Twnhouse | Condo Townhouse | Condo Apt | Other | Detached | Semi-Detached | Att/Row/Twnhouse | Condo Townhouse | Condo Apt | Other |



Average/Median Selling Price



Number of New Listings



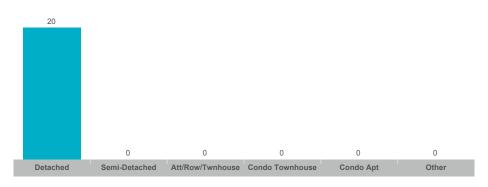
Sales-to-New Listings Ratio



Average Days on Market

Average Sales Price to List Price Ratio

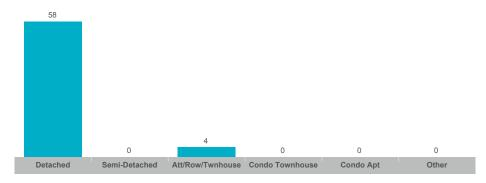
| Detached Semi- | i-Detached Att/Row/Twnhouse | Condo Townhouse | Condo Apt | Other | Detached | Semi-Detached | Att/Row/Twnhouse | Condo Townhouse | Condo Apt | Other |
|----------------|-----------------------------|-----------------|-----------|-------|----------|---------------|------------------|-----------------|-----------|-------|



Average/Median Selling Price



Number of New Listings



Sales-to-New Listings Ratio

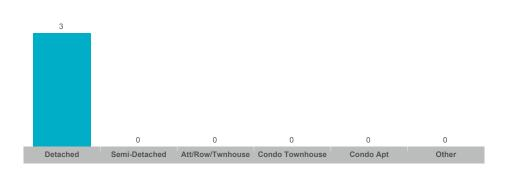


Average Days on Market

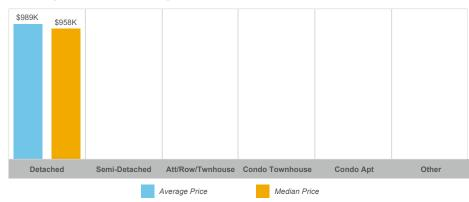


Average Sales Price to List Price Ratio

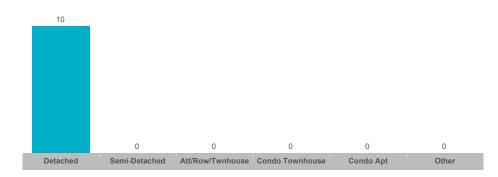




Average/Median Selling Price



Number of New Listings



Sales-to-New Listings Ratio

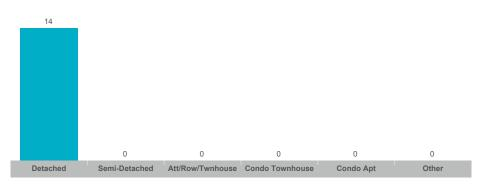


Average Days on Market



Average Sales Price to List Price Ratio

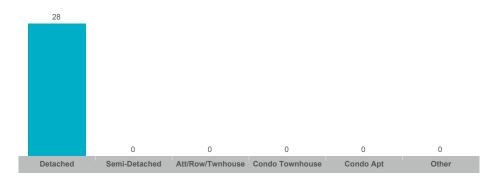




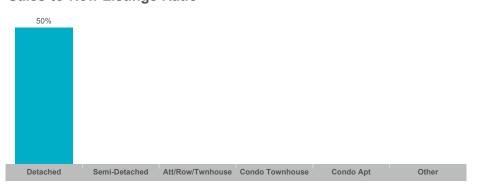
Average/Median Selling Price



Number of New Listings



Sales-to-New Listings Ratio



Average Days on Market



Average Sales Price to List Price Ratio

