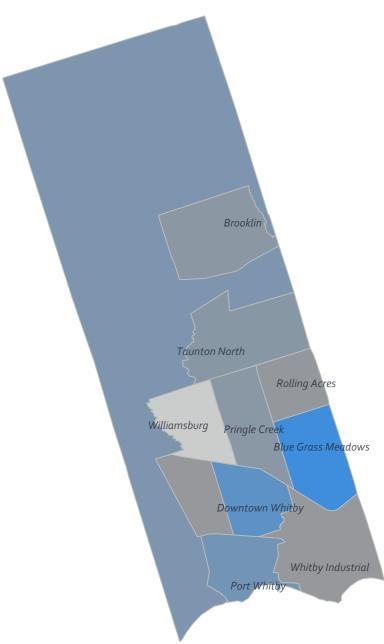
# **COMMUNITY HOUSING MARKET REPORT**



**DURHAM - Whitby** 

Q3 2024

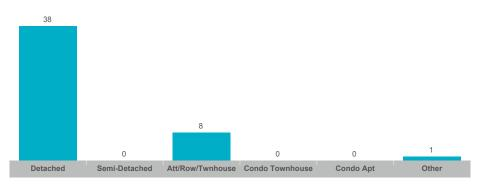


#### **SUMMARY OF EXISTING HOME TRANSACTIONS**

# All Home Types 2024 Q3

# Whitby

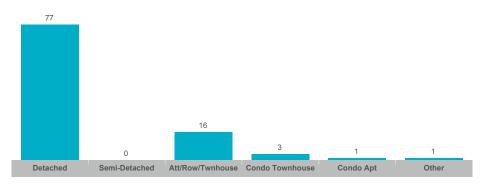
Community	Sales	Dollar Volume	Average Price	Median Price	New Listings	Active Listings	Avg. SP/LP	Avg. DOM
Blue Grass Meadows	47	\$44,848,391	\$954,221	\$890,000	98	36	102%	13
Brooklin	72	\$80,812,058	\$1,122,390	\$1,010,000	184	62	98%	16
Downtown Whitby	31	\$24,733,900	\$797,868	\$775,000	80	36	103%	21
Lynde Creek	32	\$31,744,100	\$992,003	\$891,500	64	25	98%	24
Port Whitby	30	\$23,062,587	\$768,753	\$787,500	74	27	99%	18
Pringle Creek	65	\$56,296,792	\$866,104	\$820,000	147	42	102%	17
Rolling Acres	38	\$38,617,400	\$1,016,247	\$1,002,950	110	43	102%	14
Rural Whitby	49	\$54,421,900	\$1,110,651	\$970,000	132	62	100%	26
Taunton North	19	\$19,527,786	\$1,027,778	\$1,050,000	67	28	98%	18
Whitby Industrial	0				0	0		
Williamsburg	44	\$46,946,044	\$1,066,956	\$1,015,000	107	35	99%	19



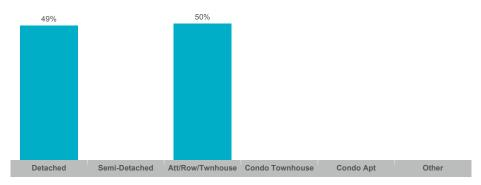
#### **Average/Median Selling Price**



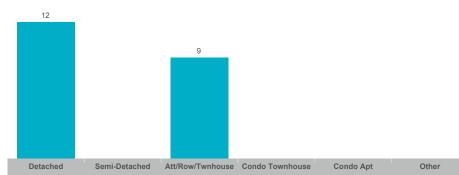
#### **Number of New Listings**



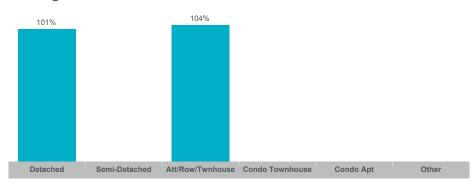
# Sales-to-New Listings Ratio

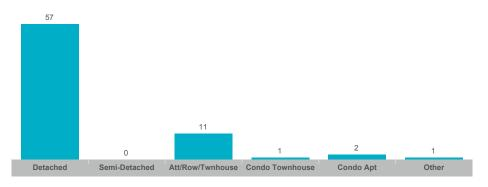


# **Average Days on Market**



# **Average Sales Price to List Price Ratio**

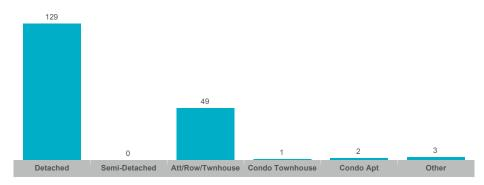




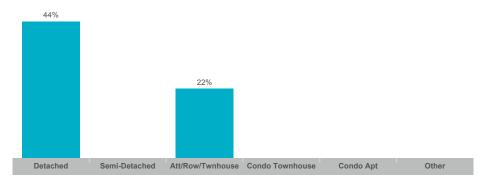
#### **Average/Median Selling Price**



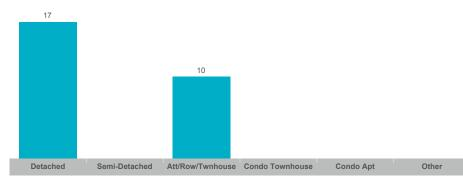
#### **Number of New Listings**



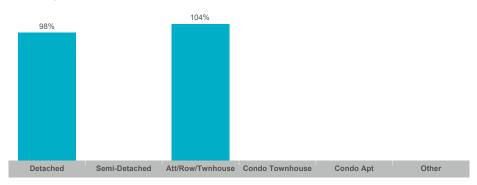
Sales-to-New Listings Ratio

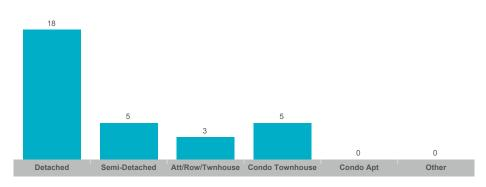


# **Average Days on Market**



# **Average Sales Price to List Price Ratio**

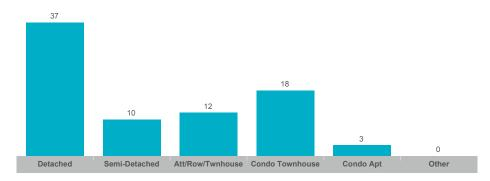




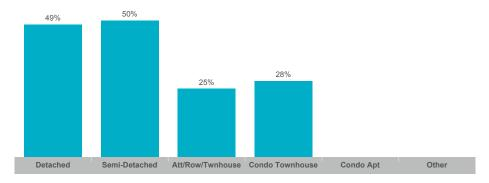
#### **Average/Median Selling Price**



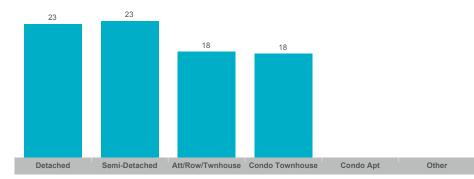
#### **Number of New Listings**



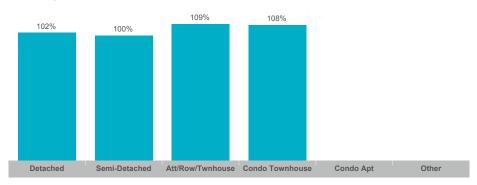
# Sales-to-New Listings Ratio

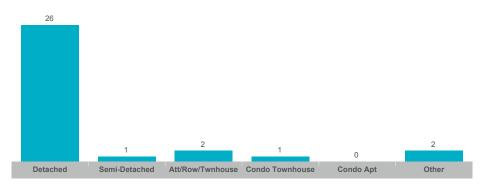


# **Average Days on Market**



# **Average Sales Price to List Price Ratio**

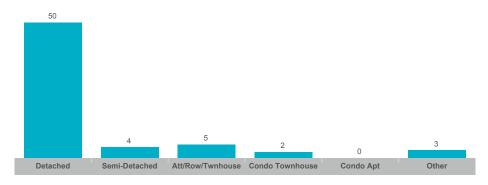




#### **Average/Median Selling Price**



#### **Number of New Listings**



# Sales-to-New Listings Ratio

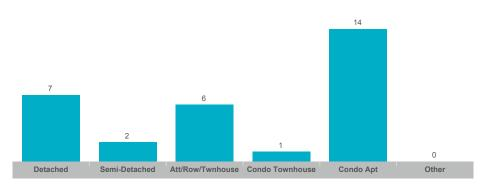


# **Average Days on Market**



# **Average Sales Price to List Price Ratio**

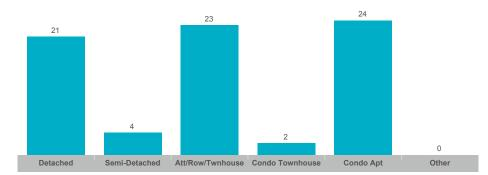




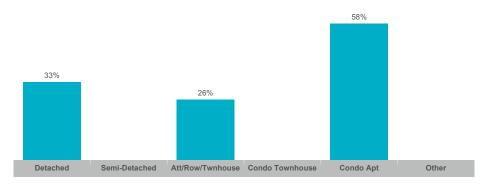
#### **Average/Median Selling Price**



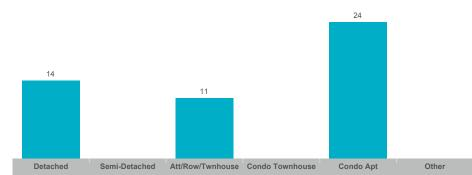
#### **Number of New Listings**



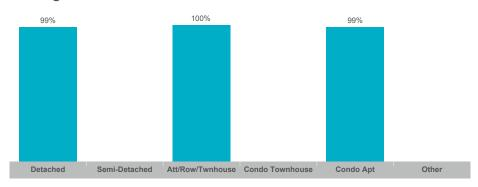
# Sales-to-New Listings Ratio

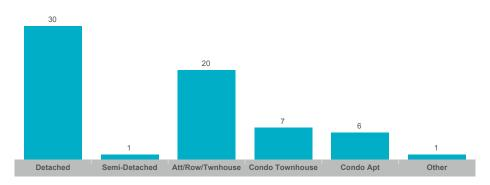


# **Average Days on Market**



# **Average Sales Price to List Price Ratio**

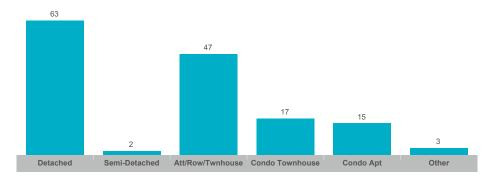




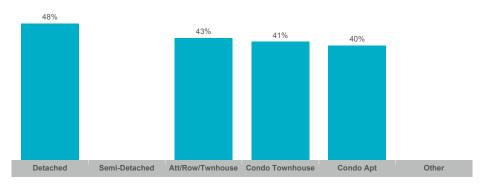
#### **Average/Median Selling Price**



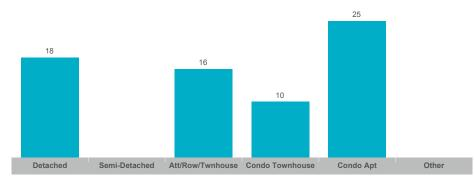
#### **Number of New Listings**



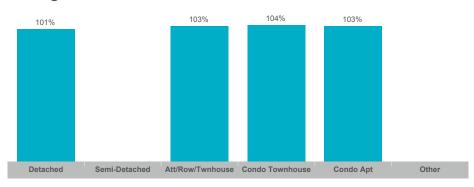
# Sales-to-New Listings Ratio

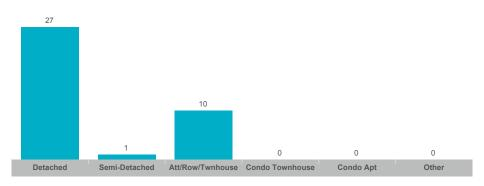


# **Average Days on Market**



# **Average Sales Price to List Price Ratio**

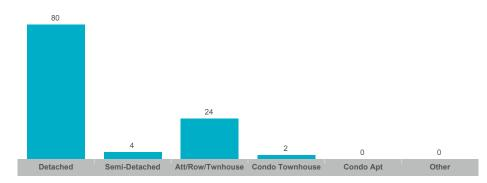




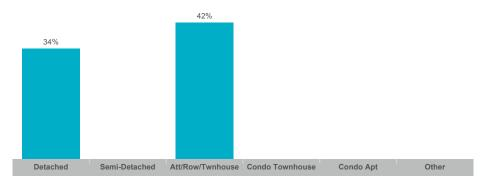
#### **Average/Median Selling Price**



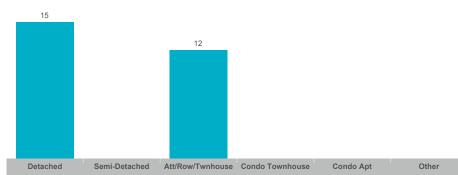
#### **Number of New Listings**



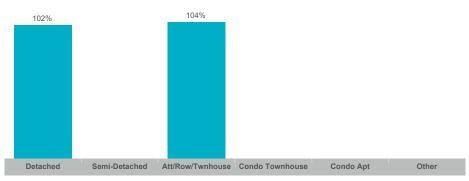
# Sales-to-New Listings Ratio

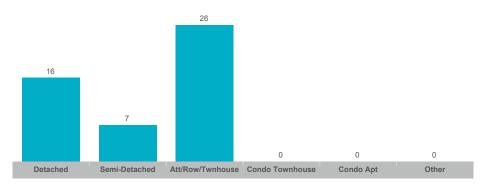


# **Average Days on Market**



# Average Sales Price to List Price Ratio

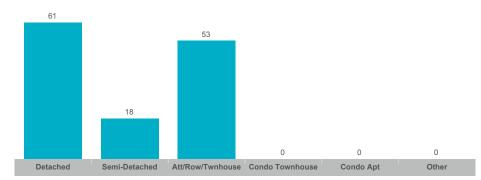




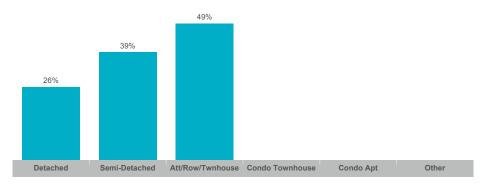
#### **Average/Median Selling Price**



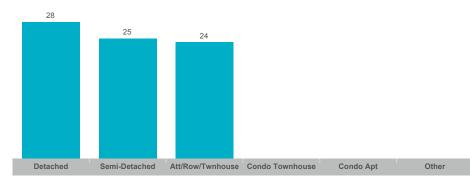
#### **Number of New Listings**



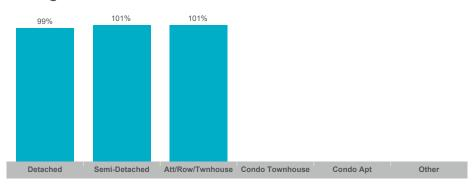
# Sales-to-New Listings Ratio

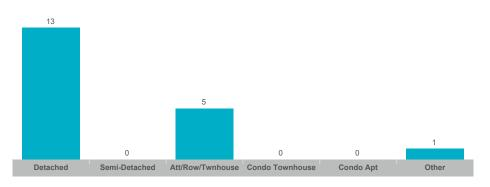


# **Average Days on Market**



# **Average Sales Price to List Price Ratio**

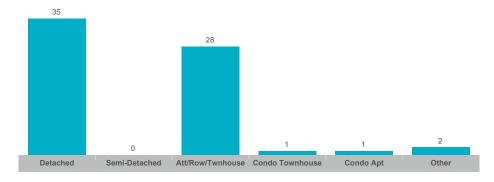




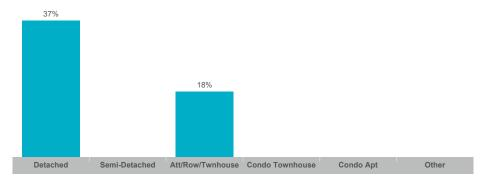
#### **Average/Median Selling Price**



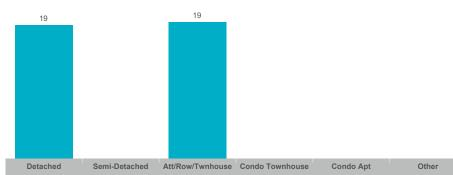
#### **Number of New Listings**



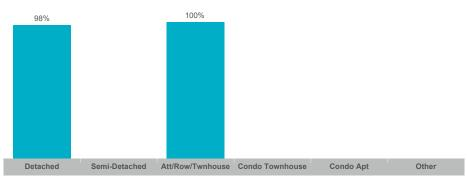
# Sales-to-New Listings Ratio



# **Average Days on Market**



# **Average Sales Price to List Price Ratio**



# Number of Transactions 0 0 0 0 0 0 0 0 Detached Semi-Detached Att/Row/Twnhouse Condo Townhouse Condo Apt Other





# **Number of New Listings**



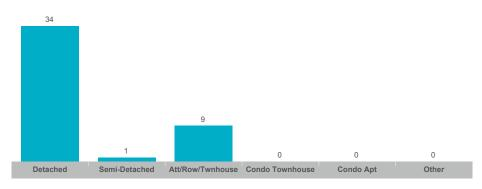


Detached Semi-Detached Att/Row/Twnhouse Condo Townhouse Condo Apt Other

# **Average Days on Market**

# **Average Sales Price to List Price Ratio**

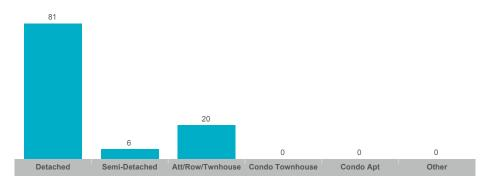
Detached Semi-Detached Att/Row/Twnhouse Condo Townhouse Condo Apt Other Detached Semi-Detached Att/Row/Twnhouse Condo Townhouse Condo Apt Other



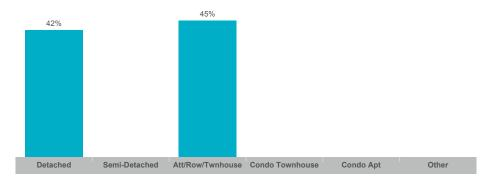
#### **Average/Median Selling Price**



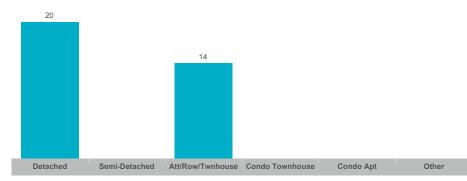
#### **Number of New Listings**



# Sales-to-New Listings Ratio



# **Average Days on Market**



# **Average Sales Price to List Price Ratio**

